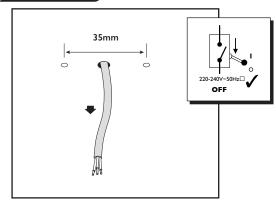
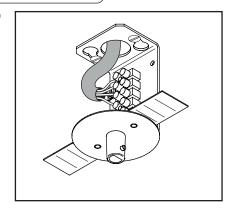
Preparation





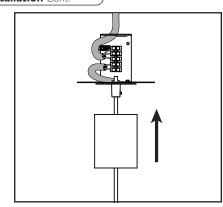




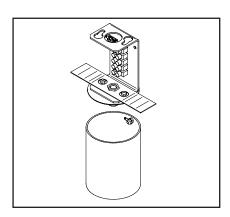


Installation Cont.

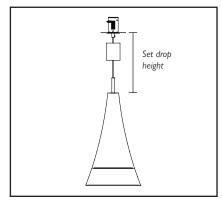




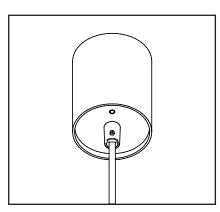




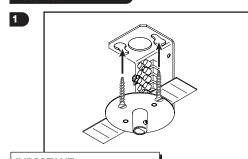




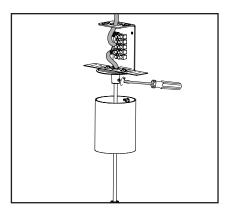




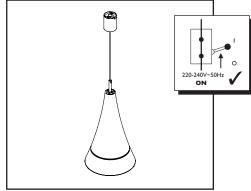
Installation











IMPORTANT

Due to the weight of these luminaires (3.0kg Max),ensure suitable fixings are used when installing!

IMPORTANT INFORMATION

Allure® Pendant PN1648/PN1649 - Closed Version PN1650/PN1651 - Open Version



Disconnect electricity supply before installation.

To be installed by qualified personnel only, in accordance with current building and wiring regulations

When installing, we recommend wearing disposable gloves to avoid fingerprinting to the paint work of the luminaire.

Read leaflet fully before installation.



THE SILVERLINK, WALLSEND, NEWCASTLE UPONTYNE, TYNE & WEAR, NE28 9ND

Technical: (0191) 280 9914 Email: technical@hacel.co.uk Web: www.hacel.co.uk